Heated Shelf Merchandiser

HSM-36/2S/T[/F], HSM 36/3S/T & HSM-36/5S/T UL

Featuring exclusive Halo Heat® technology, Alto-Shaam heated shelf merchandisers provide precise top and bottom heat for the highest quality prepared food and longer hold

Hold a variety of grab-and-go products, including rotisserie chickens, pizza, sandwiches, and more. Drive foodservice profits with hot, ready-to-eat meals. Convenient, fresh meals are displayed in an aesthetically pleasing, customizable merchandiser.

Experience better quality food with gentle, even and precise Halo Heat® fanless technology to keep food from drying out.

Flexibility to control individual shelf temperatures allows you to hold a variety of products at the proper temperature.

Boost impulse sales with LED-lighted shelves, customized branding, backlit interchangeable graphics, pricing rails and window sides.

Simple operation and easy cleaning keeps delis and graband-go areas operating smoothly.

Easy-to-load shelves—pass-through option available for added convenience.

Made in the USA with a commitment to quality. Alto-Shaam is ISO 9001:2015-certified.

Standard Features

- Adjustable thermostat per shelf with a heat-on indicator light
- Latched access panel on the front of the merchandiser
- Four casters (floor standing models); four legs (countertop models)

16 HSM-36/2S/T(/F):

Two [2] 32-7/8" [835mm] width shelves, Eight [8] chicken boats with dome cover per shelf.

HSM-36/3S/T:

Three [3] 32-7/8" (835mm) width shelves,

Eight (8) chicken boats with dome cover per shelf.

HSM-36/5S/T:

Five [5] 32-7/8" [835mm] width shelves, Eight (8) chicken boats with dome cover per shelf.

HSM-36/2S/T(/F): 48 lb (22 kg) 24 lb (11 kg) per shelf **HSM-36/3S/T:** 72 lb [33 kg] 24 lb (11 kg) per shelf **HSM-36/5S/T:** 120 lb (54 kg) 24 lb (11 kg) per shelf



- · Merchandiser must be installed level.
- Merchandiser must not be installed in any area where it may be affected by steam, grease, dripping water, high temperatures, or any other severely adverse conditions.



HSM-36/5S/T





Configurations (select one)

HSM-36/2S/T

Model

☐ HSM-36/2S/T ☐ HSM-36/3S/T ☐ HSM-36/3S/T/F ☐ HSM-36/5S/T

Electrical

- ☐ 120V, 1PH [HSM-36/2S/T or HSM-36/2S/F only]
- □ 208-240V, 1PH

Door Options

- ☐ None (reach-in models only)
- ☐ Rear slide (pass-through models only)
- ☐ Rear swing (pass-through models only)
- ☐ Front swing (reach-in and pass-through models)

Legs or Casters (floor standing)

- □ 4"-6" (102mm-153mm) adjustable legs (5025454)
- ☐ 3" (76mm) casters (Standard)

Legs or Display Base (countertop)

- ☐ 4"-6" (102mm-153mm) adjustable legs: (Standard) (5026182)
- ☐ HSM-36/3S Display Base, with casters [5026176]
- ☐ HSM-36/3S Display Base, with legs (5026182)

Accessories (select all that apply)

Note: Unit ships without graphics unless selected

- ☐ Signage panel, POP Display
- ☐ Signage panel, shelf Rotisserie Chicken
- ☐ Signage panel, shelf Hot Sandwiches
- ☐ Signage panel, shelf Barbecue Ribs
- ☐ Signage panel, shelf Hot & Tasty
- ☐ Signage panel, shelf Grab & Go
- ☐ Signage panel, shelf Hot & Fresh
- ☐ Shelf insert for magnetic signage panels, HSM-36 (1027305). Magnetic signage panels to be provided by customer.

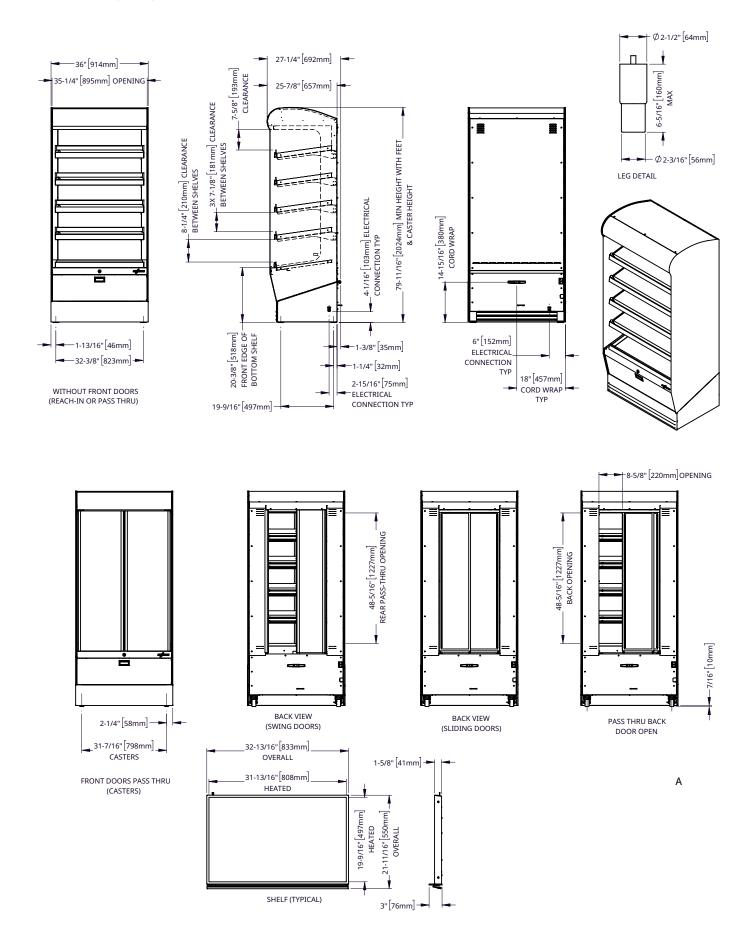




qty

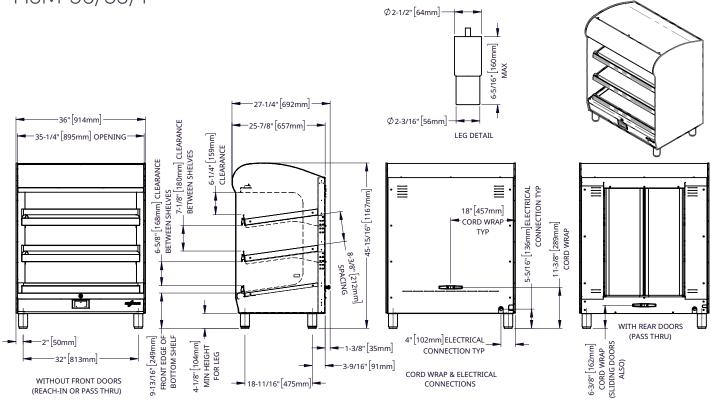
HSM-36/5S/T

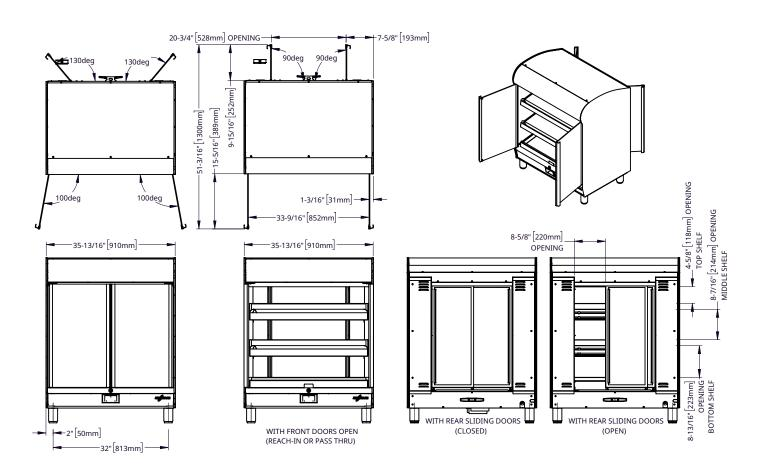




HSM Series HSM-36/3S/T

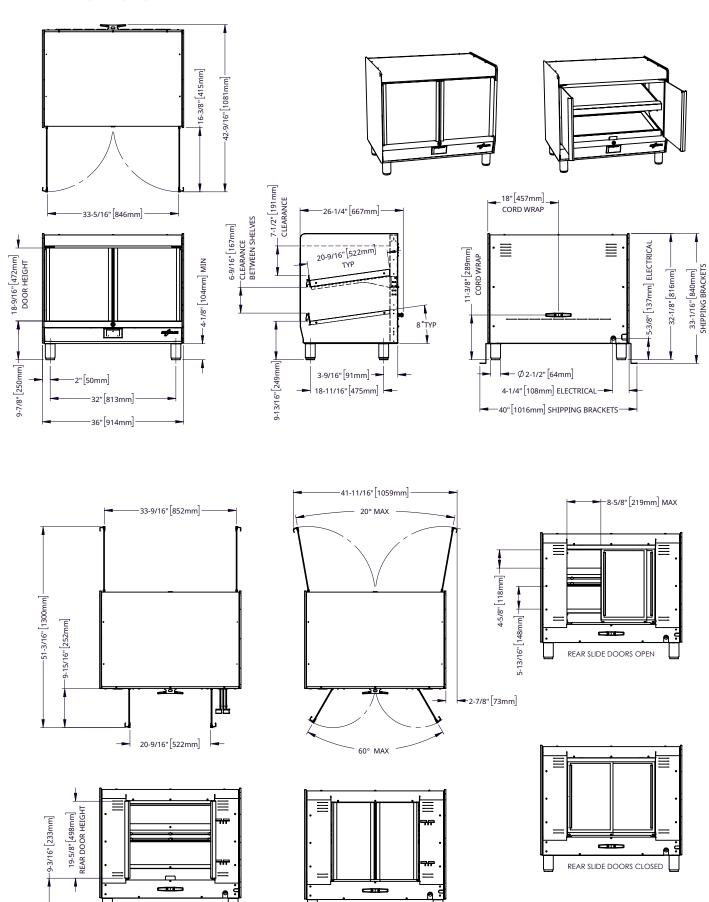






HSM-36/2S/T/F



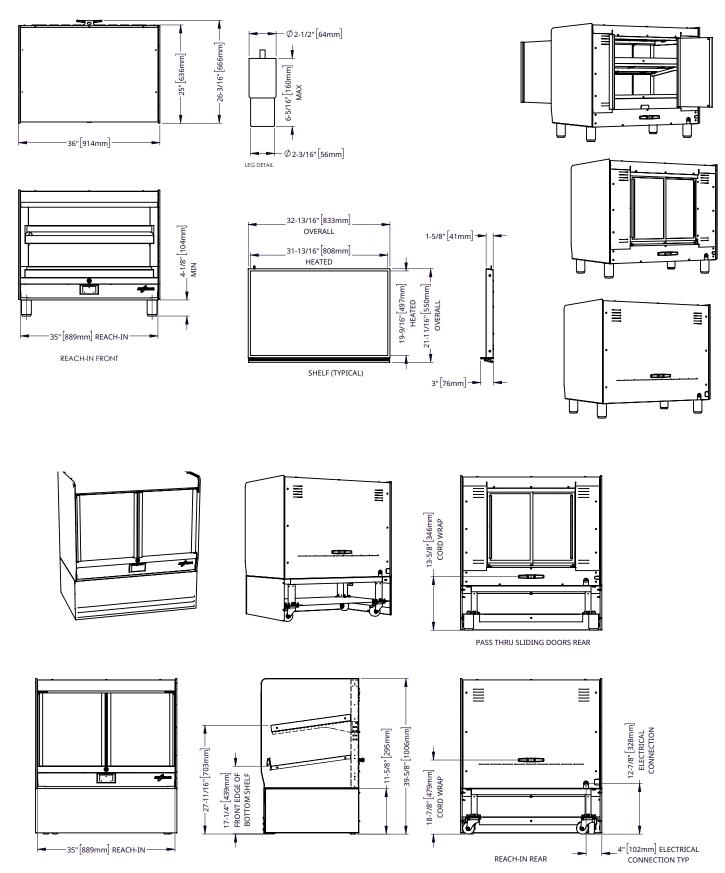


REAR SWING DOORS CLOSED

REAR SWING DOORS OPEN

HSM-36/2S/T/F





HSM Series HSM-36



Dimensions

Model	Exterior (H x W x D)
HSM-36/2S/T	35-7/8" x 36" x 27-1/4" [910mm x 914mm x 692mm]
HSM-36/2S/T/F	32-1/8" x 36" x 26-1/4" [816mm x 914mm x 667mm]
HSM-36/3S/T	54" x 36" x 27-1/4" [1372mm x 914mm x 692mm]
HSM-36/5S/T	82-1/16" x 36" x 27-1/4" (2084mm x 914mm x 692mm)
	Ship Dimensions (L x W x H)*
HSM-36/2S/T	56" x 45" x 64-1/2" (1422mm x 1143mm x 1638mm)
HSM-36/2S/T/F	56" x 45" x 64-1/2" (1422mm x 1143mm x 1638mm)
HSM-36/3S/T	56" x 45" x 64-1/2" (1422mm x 1143mm x 1638mm)
HSM-36/5S/T	56" x 45" x 87" (1422mm x 1143mm x 2210mm)

Shelf Dimensions (W x D)

① = Overall ② = Heated Surface

① 32-7/8" x 20-1/2" [835mm x 521mm] ② 31-7/8" x 19-1/2" [810mm x 495mm]



Rear: 4" (102mm)

*Domestic ground shipping information. Contact factory for export weight and dimensions.

Recommended: 18" [457mm] for service access. Charges in connection with inadequate service access is not covered under warranty.



HSM-36/2S/T(/F)	V	Ph	Hz	Awg	IEC	Α	Breaker (A)	kW	Plug Configuration Options	
120V	120	1	60	12	_	13.2	15	1.59	6' Cord NEMA 5-15P [USA] 5-15P	: >
208-240V	208	1	60	12	_	5.8	15	1.2	9' Cord NEMA 6-15P 6-15P 6-20P - 1	
	240	1	60	12	_	6.7	15	1.6	9' Cord NEMA 6-20P 9' Cord, no plug	;)

Net Weight 224 lb [102 kg] 224 lb [102 kg] 311 lb [141 kg] 496 lb [225 kg] Ship Weight*

372 lb [169 kg]

372 lb [169 kg]

462 lb (210 kg)

590 lb (268 kg)

Electrical connections must meet all applicable federal, state, and local codes. Dedicated circuit required.

HSM-36/3S/T	V	Ph	Hz	Awg	IEC	Α	Breaker (A)	kW	Plug Configuration Options
208-240V	208	1	50/60	10	_	8.8	15	1.8	9' Cord NEMA 6-15P 6-20P - 1
	240	1	50/60	10	_	10.0	15	2.4	9' Cord NEMA 6-20P 9' Cord, no plug

Electrical connections must meet all applicable federal, state, and local codes. Dedicated circuit required.

HSM-36/5S/T	V	Ph	Hz	Awg	IEC	Α	Breaker (A)	kW	Plug Configuration Options
208-240V	208	1	50/60	8	_	14.6	25	3.0	9' Cord NEMA 6-15P 6-15P 6-20P 6-20P
	240	1	50/60	8	_	16.7	25	4.0	9' Cord NEMA 6-20P 9' Cord, no plug

Electrical connections must meet all applicable federal, state, and local codes. Dedicated circuit required.